
Indicates a change in project cost
Indicates removed from TIP (cost not reflected in total)
Indicates a project moved in from another TIP element
Indicates a project moved out to another TIP element (cost not reflected in total)
Indicates a new addition to the TIP (action taken as denoted)
Indicates a new funding category

### Regional Highway Program

### FEDERAL-AID TARGET PROJECTS


Congestion Mitigation and Air	Quality Ir	nprovement Program	Federal Funds	State Funds	Total Funds
Concord & Lincoln	602984	Route 2 (Crosby's Corner)	\$784,000	\$196,000	\$980,000
Milford	606142	Route 16 Intersection Improvements	\$2,800,000	\$700,000	\$3,500,000
Somerville		Assembly Square Flex to Transit	\$10,000,000	\$2,500,000	\$12,500,000
				te/Local Funds/In-	
			Federal Funds	Kind	Total Funds
Boston Region	456661	Clean Air and Mobility Program	\$1,600,000	\$400,000	\$2,000,000
		MWRTA - Route 7 Saturday Service, year 3	\$38,050	\$7,610	\$45,660
		Acton - Rail Shuttle, year 2	\$64,579	\$12,916	\$77,495
		Hull - Ferry Service, year 2	\$0	\$0	\$0
		CATA - Stage Fort Shuttle, year 2	\$5,947	\$1,189	\$7,136
		MBTA - Three Head End Power Unit Retrofits	\$296,484	\$59,297	\$355,781
		128 Business Council - Smart Bus Application	\$250,000	\$50,000	\$300,000
		Boston - Bike Share, year 2	\$675,000	\$135,000	\$810,000
		Brookline - Bike Share, year 1	\$98,308	\$19,662	\$117,970
		Cambridge - Bike Share, year 1	\$228,384	\$45,677	\$274,061
		Congestion Mitigation and Air Quality Improvement Program Total	\$15,184,000	\$3,796,000	\$18,980,000
			Minimum CMAQ	Q Regional Target	\$0
National Highway System			Federal Funds	State Funds	Total Funds
Canton, Randolph & Westwood	087800	Route 128 Improvement Program Contract 3, Year Five of Six	\$4,800,000	\$1,200,000	\$6,000,000
Dedham, Needham & Westwood		Route 128 Improvement Program Contract 4, Year Three of Six	\$9,600,000	\$2,400,000	\$12,000,000
		National Highway System Total	\$14,400,000	\$3,600,000	\$18,000,000
Surface Transportation Program	m		Federal Funds	State Funds	Total Funds
Concord & Lincoln	602984	Route 2 (Crosby's Corner)	\$831,590	\$207,897	\$1,039,487
Hudson		Route 85	\$8,651,584	\$2,162,896	\$10,814,480
Marshfield		Route 139	\$4,546,128	\$1,136,532	\$5,682,660
		Surface Transportation Program Total	\$14,029,302	\$3,507,325	\$17,536,627



Indicates a change in projec	t aast				
Indicates a change in project Indicates removed from TIP					
Indicates removed from 11 Indicates a project moved in					
	t to another TIP element (cost not reflected in total)				
1 0	the TIP (action taken as denoted)				
Indicates a new dualiton to I Indicates a new funding cate					
Indicales a new junaling cale	isory				
Highway Safety Impro	wement Program (HSIP) Project	Federal Funds	State Funds	Total Funds	
Concord & Lincoln	602984 Route 2 (Crosby's Corner)	\$3,867,039	\$429,671	\$4,296,710	
	Highway Safety Improvement Program Total	\$3,867,039	\$429,671	\$4,296,710	
		Minimum H	ISIP Regional Target	\$4,296,710	
Surface Transportation	n Program/Enhancement	Federal Funds	State Funds	Total Funds	
Ipswich	604945 North Green Improvements (Construction)	\$860,988	\$215,247	\$1,076,235	
ipswich	Surface Transportation Program/Enhancement Total	\$860,988 \$860,988	\$215,247 \$215,247	\$1,076,235 \$1,076,235	
	Surface Transportation Trogram, Emancement Total	<i>4000,900</i>	Ψ=10,=17	φ <b>1,070,2</b> 55	
	Т	otal Regional Targ	get Programming	\$59,889,572	
		PO Regional Target		\$59,897,183	
		0 0			
FEDERAL AID NON-7					
<b>High-Priority Projects</b>	(TEA-21)	Federal Funds	State/Local Funds	Total Funds	Previous Funds/Notes
Boston	604871 Huntington Ave/Symphony Area Streetscape Constriction (HPP 447)	\$2,140,232	\$535,058	\$2,675,290	
Boston	604871 Huntington Ave/Symphony Area Streetscape Construction (HPP 1811)	\$820,080	\$205,020	\$1,025,100	
Canton	606086 Reconstruction of I-95 (SB) Off Ramp to University Ave. Design (HPP 864)	\$384,412	\$96,103	\$480,515	
Framingham	606209 Reconstruction of Route 126 (Concord Street) (HPP 684)	\$431,200	\$107,800	\$539,000	
Somerville	605219 Improvements to Broadway in Somerville Construction (HPP 248)	\$2,306,474	\$576,619	\$2,883,093	
<b>High-Priority Projects</b>		Federal Funds	State/Local Funds	Total Funds	Previous Funds/Notes
Boston	606134 Warren St/Blue Hill Ave Design (HPP 2129)	\$240,000	\$60,000	\$300,000	
Boston	Northern Avenue Bridge Design (HPP 4271)	\$800,000	\$200,000	\$1,000,000	
Boston	Rutherford Ave Design (HPP TI 174)	\$2,400,000	\$600,000	\$3,000,000	
Boston	Sullivan Square, Phase 1 Design (HPP 3568)	\$897,498	\$224,375	\$1,121,873	
Boston	North Washington St Bridge Design (HPP 2586)	\$1,760,000	\$440,000	\$2,200,000	
Boston	Commonwealth Ave Reservation CAP1A Transit Improvements (Flex to MBTA)	\$2,708,000	\$677,000	\$3,385,000	added at 5/19/11 meeting
Franklin	604988 Route 140 Design (HPP 4279)	\$50,000	\$12,500	\$62,500	
Quincy	606235 Adams Green Design (HPP 4272)	\$640,000	\$160,000	\$800,000	
Somerville	Assembly Square Multimodal Access Improvements (flex to transit) (HPP 4281)	\$5,007,375	\$1,251,844	\$6,259,219	
Somerville	605219 Improvements to Broadway in Somerville Construction (HPP 431)*	\$0	\$0	\$0	\$2,484,748 will move to 2013 with Beacon St proj
Somerville	I-93 Mystic Avenue Interchange Study (HPP 792)	\$359,000	\$89,750	\$448,750	
Somerville	604778 Union Square Improvements Study (HPP 999)	\$73,961	\$18,490	\$92,451	

Boston		North Washington St Bridge Design (HPP 2586)	\$1,760,000	\$440,000	\$2,200
Boston		Commonwealth Ave Reservation CAP1A Transit Improvements (Flex to MBTA)	\$2,708,000	\$677,000	\$3,385
Franklin	604988	Route 140 Design (HPP 4279)	\$50,000	\$12,500	\$62
Quincy	606235	Adams Green Design (HPP 4272)	\$640,000	\$160,000	\$800
Somerville		Assembly Square Multimodal Access Improvements (flex to transit) (HPP 4281)	\$5,007,375	\$1,251,844	\$6,259
Somerville	605219	Improvements to Broadway in Somerville Construction (HPP 431)*	\$0	\$0	
Somerville		I-93 Mystic Avenue Interchange Study (HPP 792)	\$359,000	\$89,750	\$448
Somerville	604778	Union Square Improvements Study (HPP 999)	\$73,961	\$18,490	\$92

Indicates a change in project cost						
Indicates removed from TIP (cost not	reflected in t	otal)				
Indicates a project moved in from and	other TIP elen	nent				
Indicates a project moved out to anot	her TIP eleme	ent (cost not reflected in total)				
Indicates a new addition to the TIP (a	action taken a	es denoted)				
Indicates a new funding category						
High-Priority Projects (SAFET	TEA-LU) co	nt.				
Walpole	605187	Washington St Construction (HPP 2431)		\$1,259,860	\$314,965	\$1,574
Weymouth	601630	Route 18 Design (HPP 1236)		\$1,336,000	\$334,000	\$1,67
Section 117				Federal Funds	Other Funds	Total F
Somerville		Adaptive Reuse and Streetscape Improvement	nts (Study)	\$350,000		\$35
Cambridge	605684	Kendall Square/Broadway Streetscape Const	ruction (MA094)	\$750,000		\$75
PLHD Awards (2003)				Federal Funds	Other Funds	Total F
Boston		Long Island Pier Improvements		\$198,700		\$19
2004 Ferry Boat Discretionary	y Commute	er Ferry		Federal Funds	State/Local Funds	Total F
Winthrop		Winthrop Ferry Improvements Construction		\$264,232	\$66,058	\$33
2005 Ferry Boat Discretionary	y Ferry Inf	rastructure		Federal Funds	State/Local Funds	Total F
Winthrop		Winthrop Ferry Improvements Construction		\$208,167	\$52,042	\$26
Transportation Community an	nd System	Preservation (TCSP)		Federal Funds	State/Local Funds	Total F
Cambridge	604361	Longfellow Bridge Gateway Improvements				
2010 Surface Transportation I	Priority Pro	oject Earmark(s)				
Belmont	604688	Trapelo Road Design (MA269)		\$329,943		\$32
			High-Priority Projects Total	\$25,715,134	\$6,021,623	\$31,736
*Additional money to be provided from outsi						
FEDERAL-AID BRIDGE PRO	DJECTS					
Bridge				Federal Funds	State Funds	Total F
Hudson		Houghton St over the Assabet River		\$2,630,008	\$657,502	\$3,28
Newton		Hammond St over the MBTA		\$739,912	\$184,978	\$924
Wayland	602723	Pelham Island Road over the Sudbury River		\$2,505,648	\$626,412	\$3,132
			Bridge Total	\$5,875,568	\$1,468,892	\$7,344
Advance Construction Bridge				Federal Funds	State Funds	Total F
Boston	604517	Chelsea Street Bridge		\$8,000,000	\$2,000,000	\$10,00
Boston	603370	Route 99 (Alford Street) over Mystic River		\$9,600,000	\$2,400,000	\$12,00
Dedham, Needham & Westwood	603206	Route 128 Improvement Program Contract 4		\$1,600,000	\$400,000	\$2,00
Lynn & Saugus	26710	Route 107 (Fox Hill) Bridge, Year Five		\$400,000	\$100,000	\$50
			Advance Construction Bridge Total	\$19,600,000	\$4,900,000	\$24,500



574,825 670,000 *l Funds* 350,000 750,000 *l Funds* 198,700 *l Funds* 330,290 *l Funds* 260,209 *l Funds* 

329,943 **36,757** 

*l Funds* 287,510 924,890 132,060 **44,460** 

*l Funds* 000,000 000,000 000,000 500,000 **00,000**  Previous Funds/Notes \$1,111,500

Previous Funds/Notes \$2,541,322

Indicates a change in project cost
Indicates removed from TIP (cost not reflected in total)
Indicates a project moved in from another TIP element
Indicates a project moved out to another TIP element (cost not reflected in total)
Indicates a new addition to the TIP (action taken as denoted)
Indicates a new funding category

<i>J</i>					
Accelerated Bridge Pro	gram - Federal Aid GANs Projects**	Federal Funds	State Funds	Total Funds	Previous Funds/Note
Boston/Cambridge	604361 Longfellow Bridge (Cambridge Street over the Charles River)				\$281,496,436 - to 201
Boston	603654 Morton Street over the MBTA				\$10,692,912 - to 201
Medford	606255 Interstate 93 Superstructure Replacement and Related Work			<b>\$100,751,980</b>	\$70,000,000
Quincy/Weymouth	604382 Fore River Bridge (Route 3A over the Fore River)				\$310,000,000 - to 201
	Accelerated Bridge Program To Federal-Aid Bridge To			\$100,751,980 \$132,596,440	

\*\*GANs conversion to federal aid to begin in 2015

#### FEDERAL AID MAJOR INFRASTRUCTURE AND STATEWIDE CATEGORIES

	ISTRUCTURE AND STATE WIDE CAT					
Interstate Maintenance			Federal Funds	State Funds	Total Funds	Previous Funds/Notes
Boston/Somerville	606167 Interstate 93					\$9,360,000
Burlington	605589 Interstate 95		\$13,021,704	\$1,446,856	\$14,468,560	\$10,800,000
Canton	606166 Interstate 95					\$5,280,000 - project NOT removed, merged with 605590
Danvers	606163 Interstate 95		\$4,985,464	\$553,940	\$5,539,404	\$2,684,000 \$4,399,404
Walpole/Norwood/Sharon/Canton	605590 Interstate 95		\$10,411,723	\$1,156,858	\$11,568,581	\$7,378,000 \$12,658,000
		Interstate Maintenance Total	\$27,518,891	\$3,057,655	\$30,576,545	
Statewide Highway Safety Imp	rovement Program		Federal Funds	State Funds	Total Funds	
Danvers	606163 I-95 Cable Barrier		\$900,000	\$100,000	\$1,000,000	
		Interstate Maintenance Total	\$900,000	\$100,000	\$1,000,000	
Safe Routes To School Program	1		Federal Funds	State Funds	Total Funds	Previous Funds/Notes
Canton	605874 Hansen School		\$440,800	\$110,200	\$551,000	
Chelsea	606259 Wright and Browne Schools		\$320,800	\$80,200	\$401,000	
Marlborough	606231 Jaworek Elementary School					\$354,000 - to 2012
Reading	606222 Parker Middle School		\$280,000	\$70,000	\$350,000	
Scituate	606216 Heatherly Elementary School		\$412,000	\$103,000	\$515,000	
		Safe Routes To School Program Total	\$1,453,600	\$363,400	\$1,817,000	
			Total Hig	hway Program	\$257,616,314	

Indicates a change in project cost
Indicates removed from TIP (cost not reflected in total)
Indicates a project moved in from another TIP element
Indicates a project moved out to another TIP element (cost not reflected in total)
Indicates a new addition to the TIP (action taken as denoted)
Indicates a new funding category
indicates a new juntaing category

#### **CENTRAL ARTERY/TUNNEL PROJECT**

Federal-Aid Matching Funds Subtotal	Total Federal Fiscal Year 2011 Central Artery/Tunnel Funds		\$159,365 \$159,365
Federal-Aid Subtotal	\$159,365,0	00	
State Transportation Program (STP)	\$20,000,0	)00	\$20,00
State Transportation Program (STP)/ Flex	\$44,365,0	000	\$44,36
Bridge	\$25,000,0	000	\$25,00
National Highway System (NHS)	\$70,000,	000	\$70,00
<b>CENTRAL ARTERY/TUNNEL PROJECT</b>	Federal Fu	nds State Funds	Total I


### Commonwealth Funding Commitments

STATE IMPLEMENTATION PLAN	Federal Fund.	s State Funds	Total
Green Line Extension Project***	\$100,000,00	0 \$38,300,000	\$138,30
Fairmount Improvements		\$48,700,000	\$48,70
Red Line-Blue Line Connector Design		\$18,000,000	\$18,00
1,000 Parking Spaces		\$34,500,000	\$34,50
	State Implementation Plan Total		\$239,50

\*\*\*Green Line cash flows assume FTA New Starts funding. Should New Starts funding not be awarded, the Commonwealth will assume financing of the project. Green Line Extension Project is defined as extension to College Avenue with the Union Square Spur.

### **Regional Transit Program**

Section 5307		Federal Funds	MBTA Funds	Total I
Systemwide	Vehicles - Commuter Rail	\$40,000,000	\$10,000,000	\$50,00
	Locomotive and Coach Procurement			
Systemwide	System Upgrades	\$7,000,000	\$1,750,000	\$8,75
	ITS Initiatives			
	Commuter Rail Systems Upgrades			
Systemwide	Power Program	\$11,000,000	\$2,750,000	\$13,75
	Power System Improvements - Red Line			



Total Funds ,000,000 ,000,000 ,365,000 ,000,000

### 865,000 \$159,365,000

al Funds ,300,000 ,700,000 ,000,000 ,500,000 500,000

al Funds ,000,000

,750,000

,750,000

Indicates a change in project cost	
Indicates removed from TIP (cost not reflected in total)	
Indicates a project moved in from another TIP element	
Indicates a project moved out to another TIP element (cost not reflected in total)	
Indicates a new addition to the TIP (action taken as denoted)	
Indicates a new funding category	

#### Regional Transit Program cont.

Systemwide	Station Rehab Program	\$10,000,000	\$2,500,000	\$12,50
Systemwide	Accessibility Program	\$29,000,000	\$7,250,000	\$36,25
Systemmat	MBTA Accessibility Program (LRAP) - Green Line	<i><i><i><i></i></i></i></i>	<i>\$7,200,000</i>	\$50, <b>2</b> 0
	Elevator Replacement/Rehabilitation			
	Station Accessibility Program			
	Commuter Rail Accessibility Program			
Systemwide	Vehicles - Bus/THE RIDE/Ferry/Non-Revenue	\$7,000,000	\$1,750,000	\$8,75
Systemwide	CNG Bus Overhaul Program	\$7,000,000	\$1,750,000	ψ0,75
	Specialized Non-Revenue Vehicles			
Systemwide	Facilities Upgrades	\$9,000,000	\$2,250,000	\$11,25
Systemwide		\$9,000,000	\$2,250,000	\$11,20
	Everett Maintenance Facility-Bus			
	Maintenance Facilities - Equipment			
Secretarian de	Parking Program	\$7,000,000	¢1 750 000	¢0.75
Systemwide	Grant Application Notes (GANs) Program	\$7,000,000	\$1,750,000	\$8,75
Systemwide	Preventative Maintenance	\$12,000,000	\$3,000,000	\$15,00
Systemwide	Environmental Program	\$2,000,000	\$500,000	\$2,50
	Section 5307 MBTA Match Total	\$94,000,000	\$23,500,000	\$167,50
		Federal Funds	State Funds	Total l
Cape Ann	Cape Ann Transportation Authority	\$501,362	\$125,341	\$62
	30' bus	\$71,200	\$17,800	\$
MetroWest	MetroWest Transportation Authority	\$1,446,082	\$361,521	\$1,80
	Capital Assistance Program - Building Renovations and Snow Removal Tractor	\$233,706	\$58,427	\$2
	Section 5307 State Match Total	\$2,018,644	\$504,662	\$2,523

2,500,000 5,250,000

3,750,000

,250,000

8,750,000 5,000,000 2,500,000 **500,000** 

Total Funds \$626,703 \$89,000 \$1,807,603 \$292,133 **\$2,523,306** 

Indicates a change in project cost
Indicates removed from TIP (cost not reflected in total)
Indicates a project moved in from another TIP element
Indicates a project moved out to another TIP element (cost not reflected in total)
Indicates a new addition to the TIP (action taken as denoted)
Indicates a new funding category

Section 5309 Infrastructure Prog	gram		Federal Funds	MBTA Funds	Total
Blue Line	Blue Line Modernization		\$7,000,000	\$1,750,000	\$8,7
Systemwide	Vehicles - Subway		\$19,000,000	\$4,750,000	\$23,7
	Red Line Number 2 Car				
	Vehicle Programs				
Systemwide	Vehicles - Commuter Rail		\$13,000,000	\$3,250,000	\$16,2
	Locomotive and Coach Procurement				
	Coach Rehabilitation and Safety Program (CRASP	)			
Systemwide	System Upgrades		\$2,000,000	\$500,000	\$2,5
	Positive Train Control - Green Line				
Systemwide	Station Upgrades (all modes)		\$3,000,000	\$750,000	\$3,7
	Station Platform Program - Subway				
Systemwide	Signal System Upgrades		\$9,000,000	\$2,250,000	\$11,2
	Columbia Junction - Red Line				
Systemwide	Bridge and Tunnel Program		\$8,000,000	\$2,000,000	\$10,0
Systemwide	Track Upgrades		\$33,000,000	\$8,250,000	\$41,2
		Section 5309 MBTA Match Total	\$94,000,000	\$23,500,000	\$117,50
Section 5309 Earmarks			Federal Funds	State Funds	Total
Green Line	Green Line Extension - Lechmere Upgrades		\$1,000,000		\$1,0
Green Line	Green Line Extension		\$240,000	\$60,000	\$3
		Section 5309 State Match Total	\$1,240,000	\$60,000	\$1,30
Section 5310 Awards			Federal Funds	RTA CAP	Total
Cape Ann	MAP Vehicles (3)		\$140,185	\$11,448	\$1
				Toll Credit	Total

				Ton Crean	101011
Cape Ann	MAP Vehicles (3)			\$23,598	\$23
		Section 5310 Toll Credit Match Total	\$140,185	\$35,046	\$175
Urban Circulator Grant Program Award			Federal Funds	State/Local Funds	Total F
Boston	Boston Bike Share Program		\$3,003,051	\$750,763	\$3,753
		Urban Circulator Grant Program Award Total	\$3,003,051	\$750,763	\$3,753

*tal Funds* 8,750,000 3,750,000

6,250,000

2,500,000

3,750,000

1,250,000

0,000,000 1,250,000 **,500,000** 

tal Funds 1,000,000 \$300,000 **,300,000** tal Funds \$151,633 tal Funds \$23,598 **5175,231** 

*l Funds* 753,814 **53,814** 

Indicates a change in project cost		
Indicates removed from TIP (cost not reflected in total)		
Indicates a project moved in from another TIP element		
Indicates a project moved out to another TIP element (cost not reflected in total)		
Indicates a new addition to the TIP (action taken as denoted)		
Indicates a new funding category		
Section 5216 Joh Access and Deverse Commute		

Section 5316 Job Access and Rev	erse Commute		Federal Funds	Local Funds	Total .
Cape Ann	IVR Telephone Upgrades		\$76,500	\$19,125	\$9
		Section 5316 Local Match Total	\$76,500	\$19,125	<b>\$9</b> :
Section 5311(f) Program			Federal Funds	State/Local Funds	Total .
Statewide	Intercity Bus Study	Section 5311(f) Program Total	\$134,400 <b>\$134,400</b>	\$33,600 <b>\$33,600</b>	\$16 <b>\$16</b> 8
Section 5309 (carryover)			Federal Funds	State/Local/MBTAF unds	Total .
Quincy	High Speed Catamaran for Quincy Harbo	r Express (FFY09)	\$451,440	\$112,860	\$50
Commuter Rail	Chelsea Intermodal Parking Garage (FFY	(09)	\$855,000	\$213,750	\$1,00
Blue Line	Wonderland Intermodal Improvements (F	FFY09)	\$406,296	\$101,574	\$50
Blue Line	Wonderland Intermodal Improvements (F	FFY09)	\$950,000	\$237,500	\$1,18
Belmont	Belmont Station Consolidation Study (FF	Y09)	\$142,500	\$35,625	\$17
Commuter Ferry	Hingham Marine Intermodal		\$2,031,480	\$507,870	\$2,53
Commuter Rail	Newton Rapid Transit Accessibility (FFY	709)	\$380,000	\$95,000	\$47
Commuter Rail	Salem Intermodal (FFY09)		\$451,440	\$112,860	\$50
Commuter Rail	Salem/Beverly Intermodal (FFY09)		\$391,875	\$97,969	\$48
Commuter Ferry	MBTA Ferry System (FFY09)		\$2,200,000	\$550,000	\$2,75
Bus	Woburn Park & Ride/Magazine Hill (FF)	Y09)	\$406,296	\$101,574	\$50

al Funds \$95,625 **\$95,625** 

al Funds \$168,000 **168,000** 

al Funds \$564,300 ,068,750 \$507,870 ,187,500 \$178,125 2,539,350 \$475,000 \$564,300 \$489,844 2,750,000 \$507,870

Previous Funds/Notes

\$3,125,000

Indicates a change in project cost				
Indicates removed from TIP (cost not				
Indicates a project moved in from an				
1 0	ther TIP element (cost not reflected in total)			
Indicates a new addition to the TIP (a	action taken as denoted)			
Indicates a new funding category				
Section 5309 (carryover) cont.				
Commuter Rail	Rockport Station Improvements (FY09)	\$620,730	\$155,183	\$775,913
Bus	Medford Downtown Revit., Park & Ride (FFY09)	\$451,440	\$112,860	\$564,300
Commuter Rail	Salem/Beverly Intermodal (FFY10)	\$700,000	\$175,000	\$875,000
Commuter Rail	Auburndale Station Newton RT Accessibility (FFY10)	\$1,000,000	\$250,000	\$1,250,000
Blue Line	Wonderland Intermodal Improvements (FFY10)	\$750,000	\$187,500	\$937,500
		Federal Funds	RTACAP	Total Funds
Cape Ann	Fare Boxes (FFY10)	\$224,000	\$56,000	\$280,000
Cape Ann	30' Bus (FFY10 )	\$276,000	\$69,000	\$345,000
MetroWest RTA	MetroWest RTA Capital Assistance Program (FFY09)	\$24,273	\$6,068	\$30,341
		Federal Funds	Toll Credit	Total Funds
Cape Ann	30' Bus (FFY10 )		\$89,000	\$89,000
	Section 5309 Carryover Total	\$12,712,770	\$3,267,193	\$15,979,963
Section 5309 Small/New Starts	(carryover)	Federal Funds	State/Local Funds	Total Funds
Commuter Rail	Fitchburg Line Improvements Small Starts (FFY09)	\$29,700,000	\$7,425,000	\$37,125,000
Orange Line	Assembly Square Exempt New Starts (FFY10)	\$1,000,000	\$250,000	\$1,250,000
Commuter Rail	Fitchburg Line Improvements Small Starts (FFY10)	\$37,452,000	\$9,363,000	\$46,815,000
	Section 5309 Small/New Starts Carryover Total	\$68,152,000	\$17,038,000	\$85,190,000
Section 5320 Transit in Parks (	(TRIPS) Program	Federal Funds	State/Local Funds	Total Funds
Boston	Boston Harbor Islands Bicycle and Pedestrian Facilities	\$459,000		\$459,000
Salem	Ferry Boat Service between Salem and Baker Island	\$250,000		\$250,000
	FTA Transit in Parks (TRIPS) Total	\$709,000		\$709,000
Federal-Aid Subtotal		\$276,186,550		
Federal-Aid State Matching F	'unds Subtotal	. , , -	\$17,636,262	
Federal-Aid Local Matching I			\$769,888	
Federal-Aid MBTA Matching				\$50,267,193
	Total	FFV 2011 Ragion	al Transit Funde	\$394,894,938
	Total FFY 2011 Regional Transit Funds		ψυστησστησσο	

#### Previous Funds/Notes

\$625,000